

Annual Report of Certain Financial and Local Debt Information

Fiscal Year Ended September 30, 2019

☑ Denotes Required Information Pursuant to Local Government Code, Section 140.008



☑ Overview of Bond Credit Ratings

Credit Ratings: The City of Jersey Village, Texas (the "City") maintains an independent rating from S&P Global Ratings ("S&P"), a nationally recognized credit rating agency, that evaluates the City's financial strength and its ability to pay its existing bonds.

Bond Credit Ratings	S&P
General Obligation Debt	AA+

✓ **S&P Global Ratings:** Assigns a "AA+" credit rating to the City's General Obligation debt, defined as "Having a very strong capacity to meet its financial commitments. It differs from the highest-rating only to a small degree."



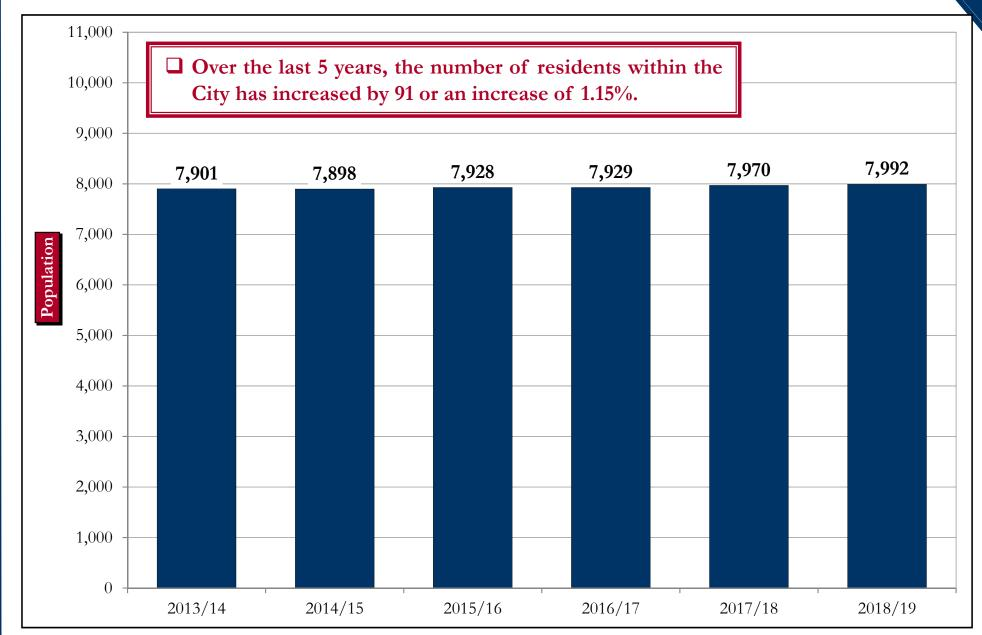
☑ Overview of Historical Bond Elections

The following summarizes the City's General Obligation bond programs approved by voters since 2002:

City's Historical Bond Elections Approved By Voters								
				Dollar Amount Remaining				
Election Date	Purpose	Population	Election Amount	To Be Issued				
May 12, 2007	Streets, Drainage & Water	7,254	\$8,500,000	\$0				
February 2, 2002	Fire Improvements	7,090	\$2,500,000	\$200,000				
February 2, 2002	Water, Sewer & Drainage	7,090	\$5,000,000	\$0				
Total Dollar Amou	\$200,000							

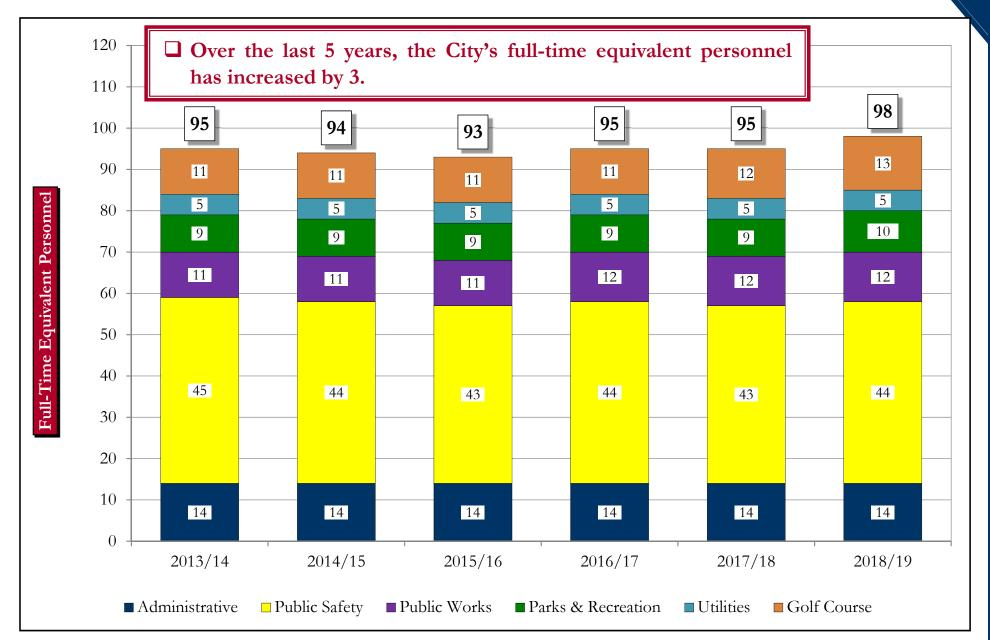


Historical Population



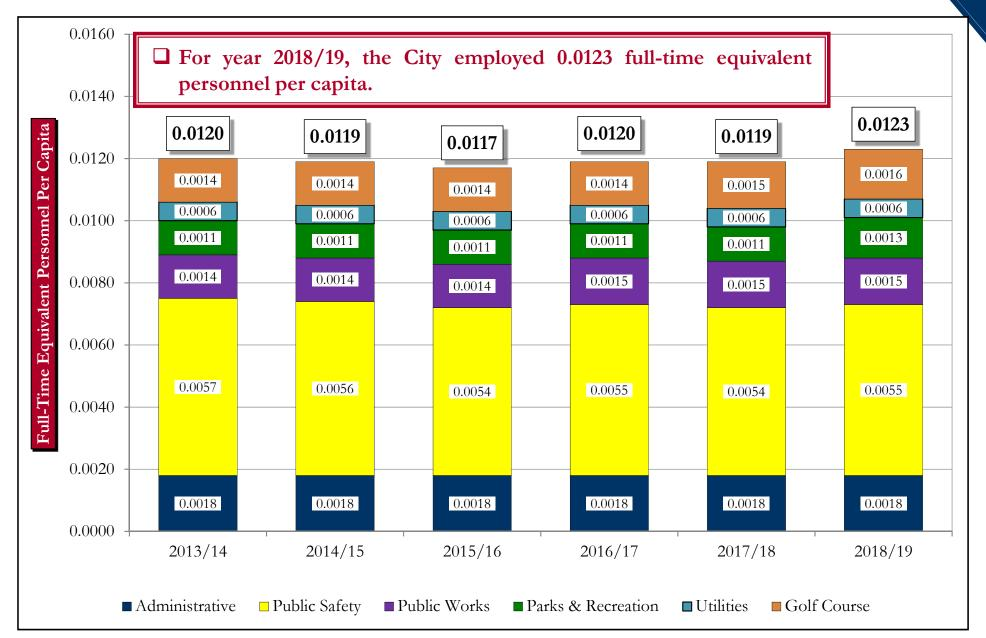


Full-Time Equivalent Personnel



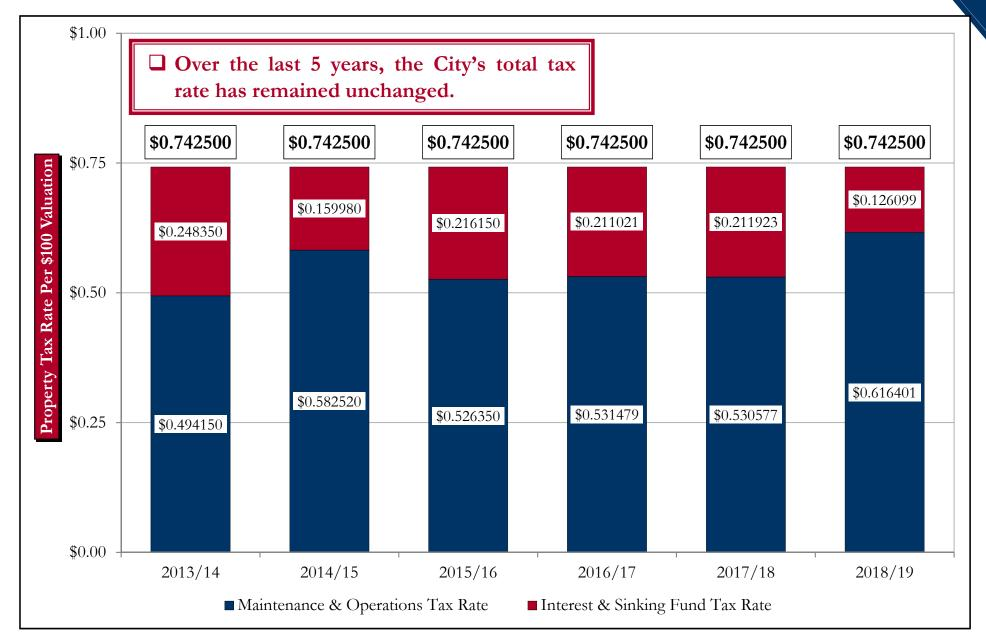


Full-Time Equivalent Personnel Per Capita



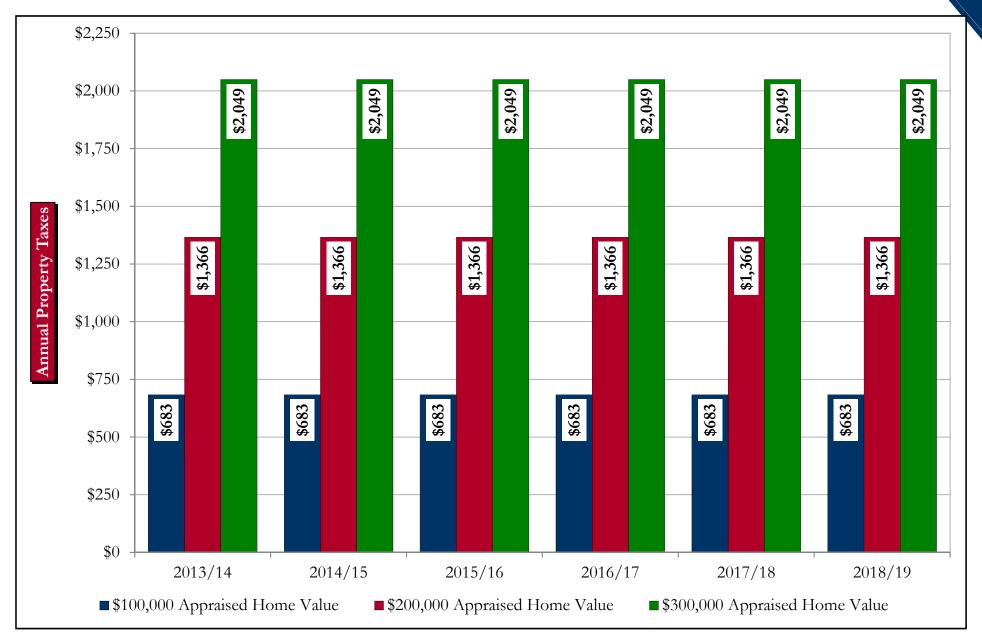


Historical Tax Rates



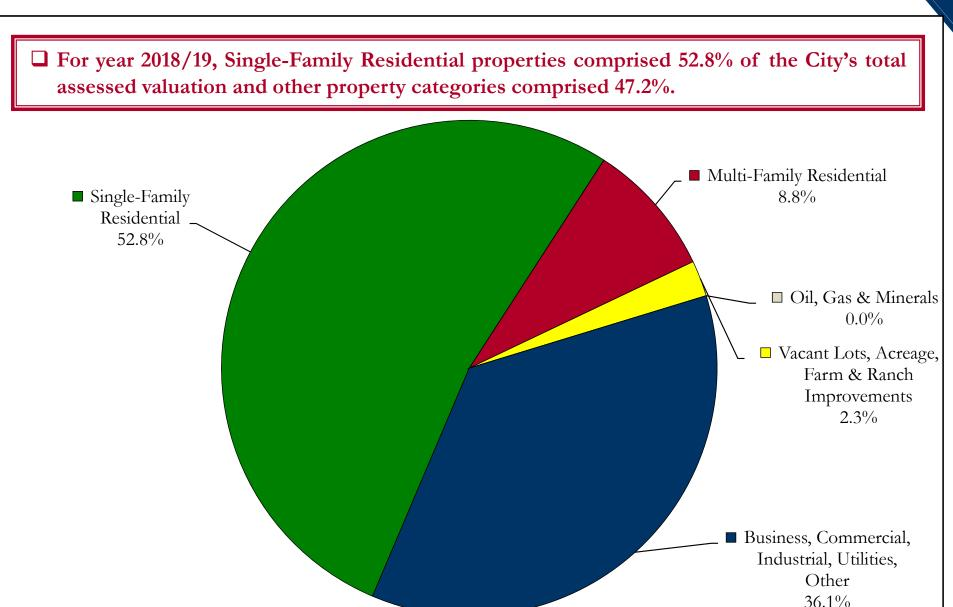


Historical Total Property For Various Appraised Home Values





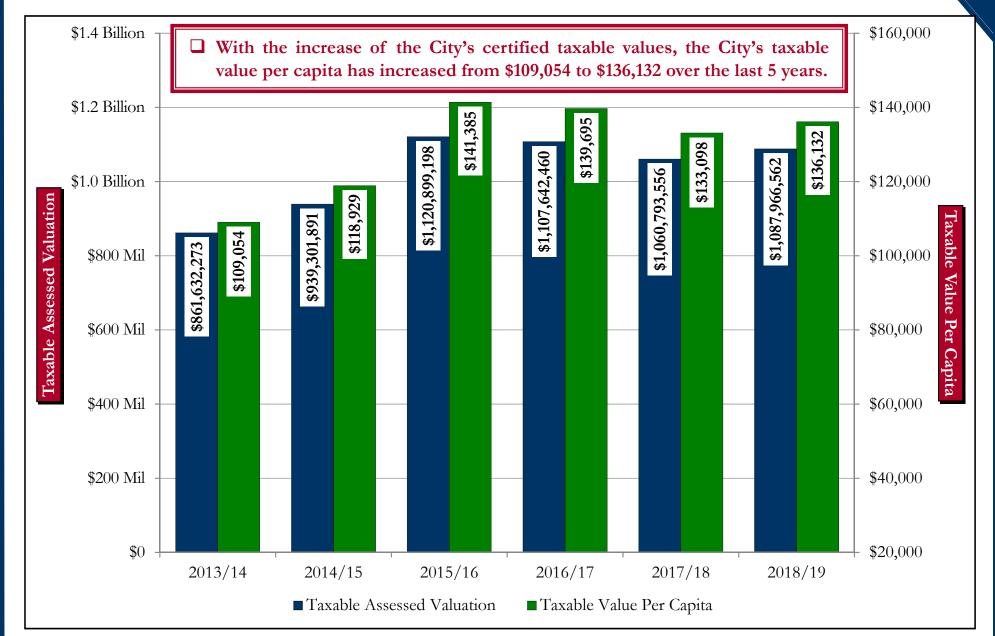
Composition of Total Assessed Valuation – Year 2018/19



Source: Texas Comptroller.

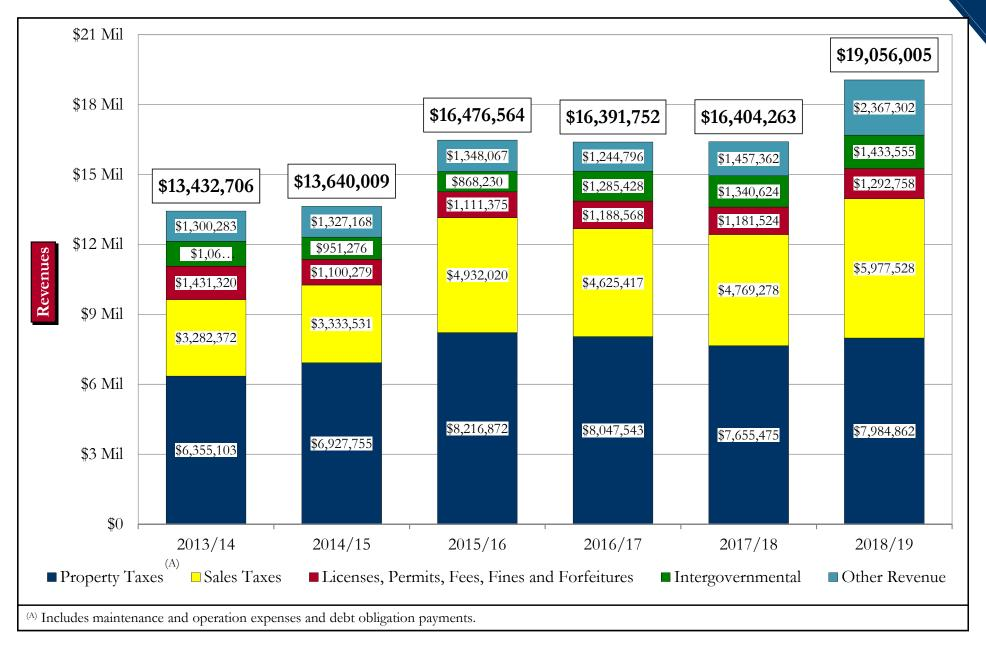


Historical Taxable Assessed Valuation and Taxable Value Per Capita





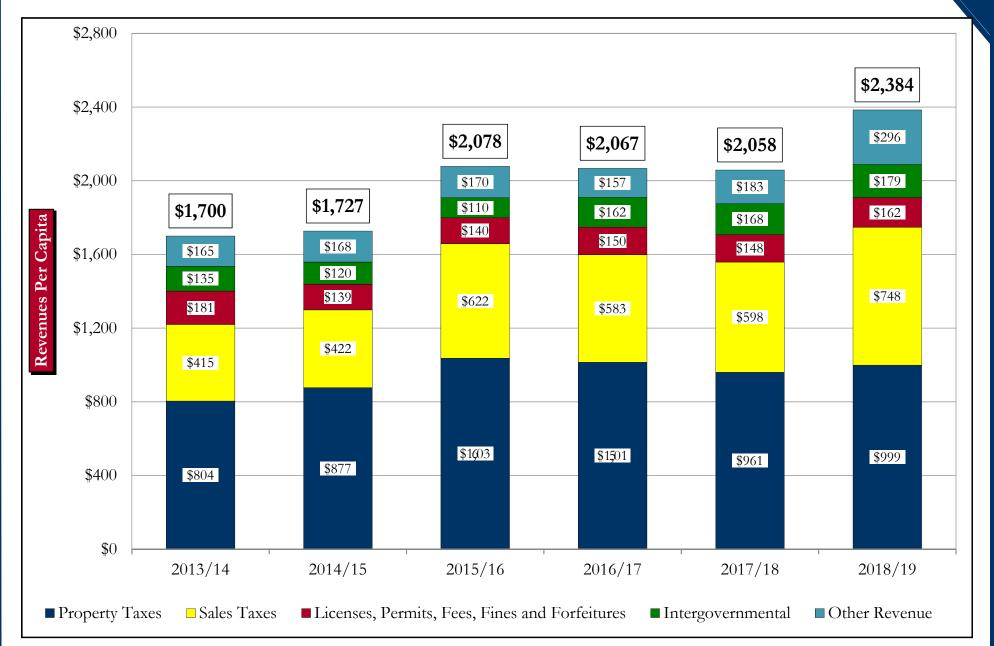
Governmental Funds* Revenues By Source



^{*} Excludes the Capital Projects Fund. Source: City's Audited Financial Statements and City records...



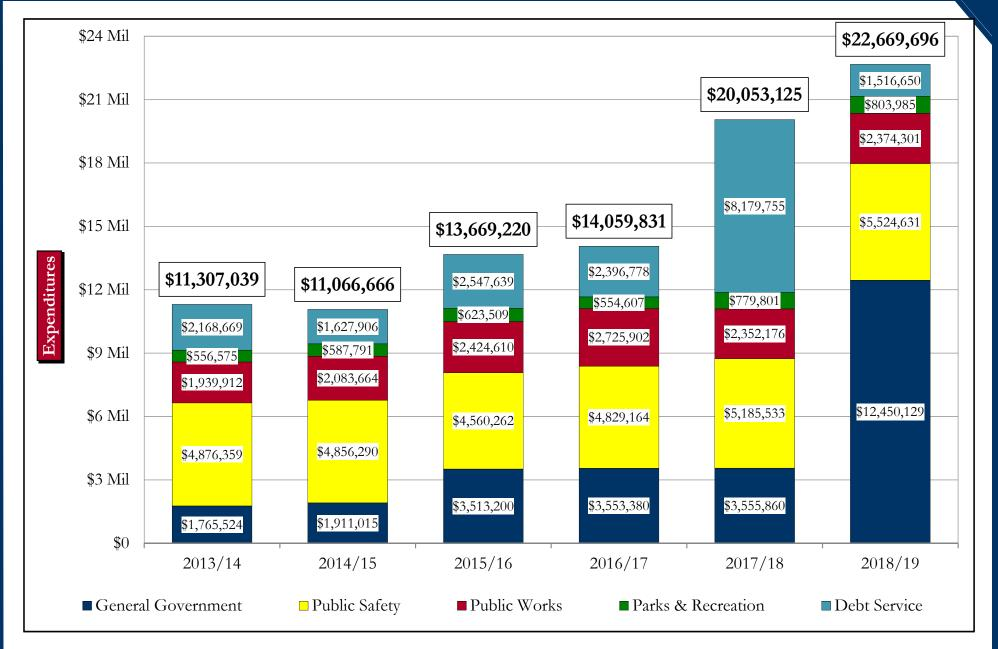
Governmental Funds* Revenues Per Capita



^{*} Excludes the Capital Projects Fund. Source: City's Audited Financial Statements and City records..



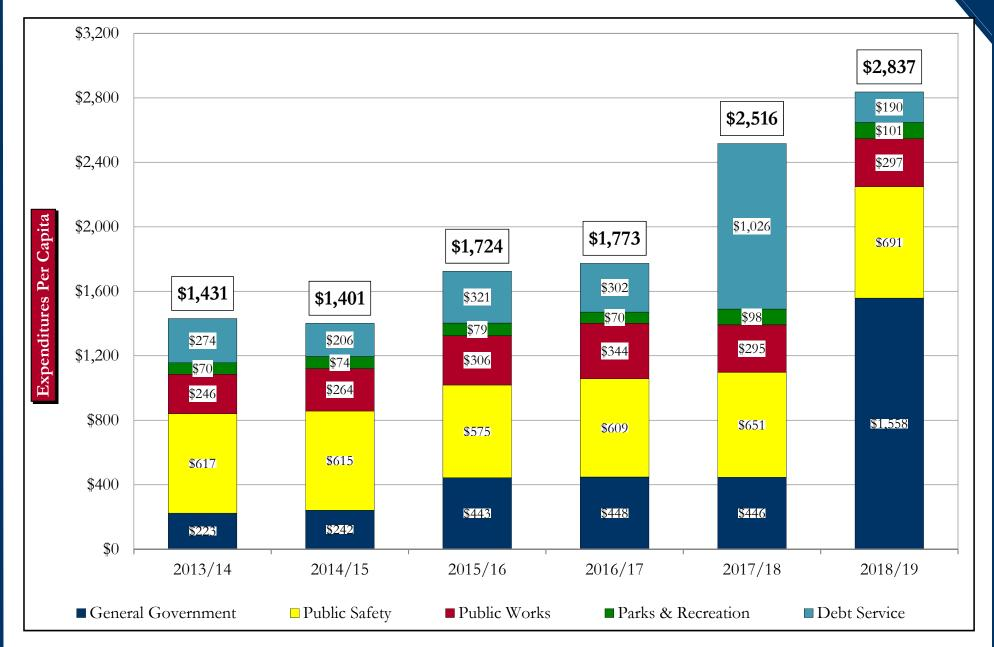
Governmental Funds* Expenditures By Source



^{*} Excludes the Capital Projects Fund. Source: City's Audited Financial Statements and City records...



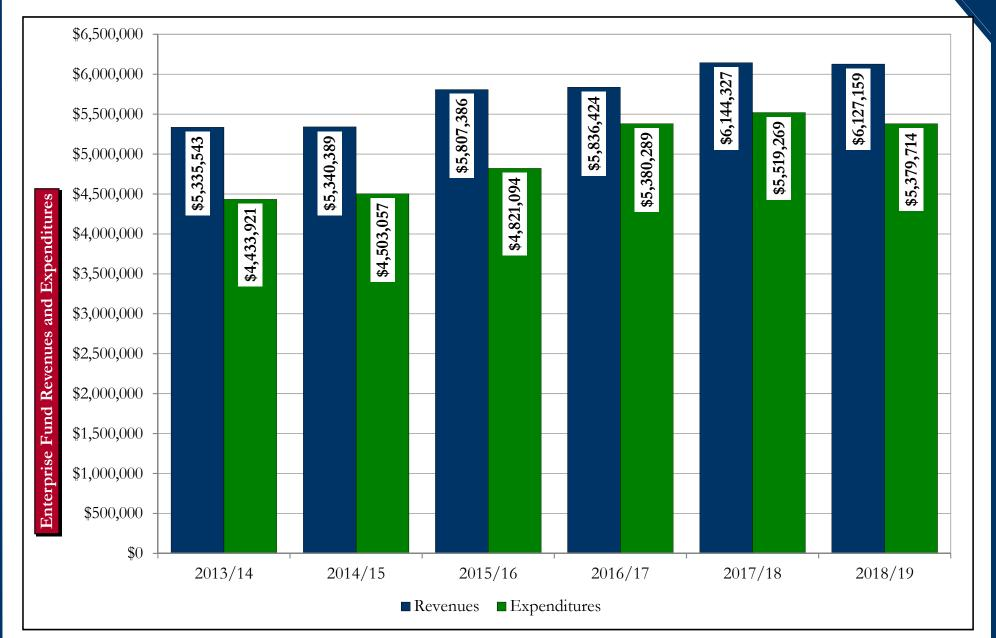
Governmental Funds* Expenditures Per Capita



^{*} Excludes the Capital Projects Fund. Source: City's Audited Financial Statements and City records..



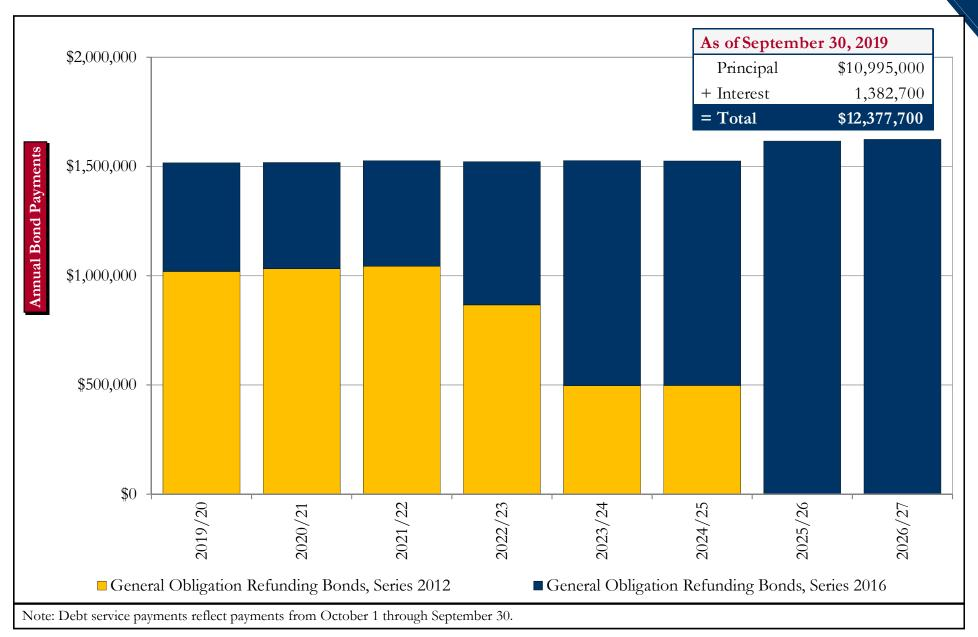
Enterprise Fund *(Business-Type Activities) Revenues and Expenditures



^{*} Does not include Grants, Contributions or Debt Service payments. Source: City's Audited Financial Statements.

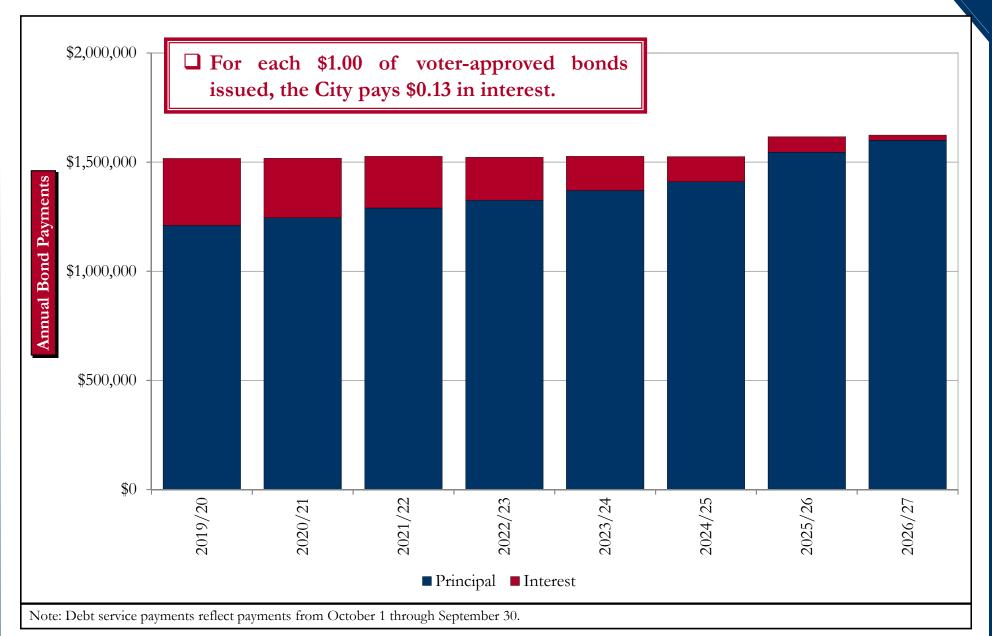


☑ Tax-Supported Debt Service By Series – Existing Bonds





☑ Tax-Supported Debt Service By Principal and Interest – Existing Bonds





☑ Summary of Tax Supported Debt Outstanding By Series – As of Fiscal Year Ended September 30, 2019

			Original Principal	Outstanding	Total Outstanding	Outstanding Principal	Outstanding Debt Service	Final Maturity	Partially Secured by Ad Valorem	Total Proceeds	Spent	Unspent
No.	Issue Description	Purpose	Amount	Principal	Debt Service	Per Capita	Per Capita	Date	Taxes	Received	Proceeds	Proceeds
1	General Obligation Refunding Bonds, Series 2012	Refunding at a lower interest rate, etc.	\$9,050,000.00	\$4,595,000.00	\$4,955,225.00	\$574.95	\$620.02	03/15/2025	Yes	\$9,481,000.45	\$9,481,000.45	\$0.00
2	General Obligation Refunding Bonds, Series 2016	Refunding at a lower interest rate, etc.	\$6,710,000.00	\$6,400,000.00	\$7,422,475.00	\$800.80	\$928.74	03/15/2027	Yes	\$7,292,549.48	\$7,292,549.48	\$0.00
	Totals:		\$15,760,000.00	\$10,995,000.00	\$12,377,700.00	\$1,375.75	\$1,548.76			\$16,773,549.93	\$16,773,549.93	\$0.00



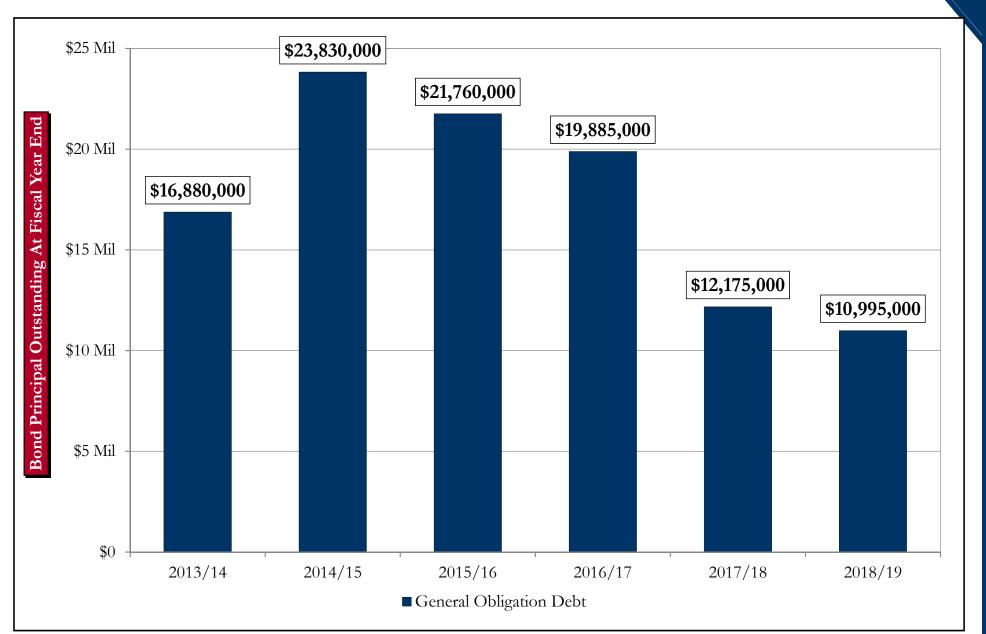
Savings from City's Bond Refunding Programs

The City of Jersey Village has implemented 2 refunding programs and pre-paid \$5,785,000 in outstanding bonds to reduce the cost of outstanding bonds – Which have generated more than \$2.549 million of savings for City taxpayers in recent years.

Summary of Interest Cost Savings – Bond Refunding Programs / Prepayment of Bonds									
		Principal							
		Amount							
Issue / Description	Series Refunded]	Refunded	To	Total Savings				
General Obligation Refunding Bonds, Series 2016	2007	\$	7,015,000	\$	1,127,825				
General Obligation Refunding Bonds, Series 2012	2000, 2002, 2003		8,840,000		1,046,543				
Prepayment of Series 2015 Bonds	2015		5,785,000		375,492				
Totals		\$	21,640,000	\$	2,549,860				

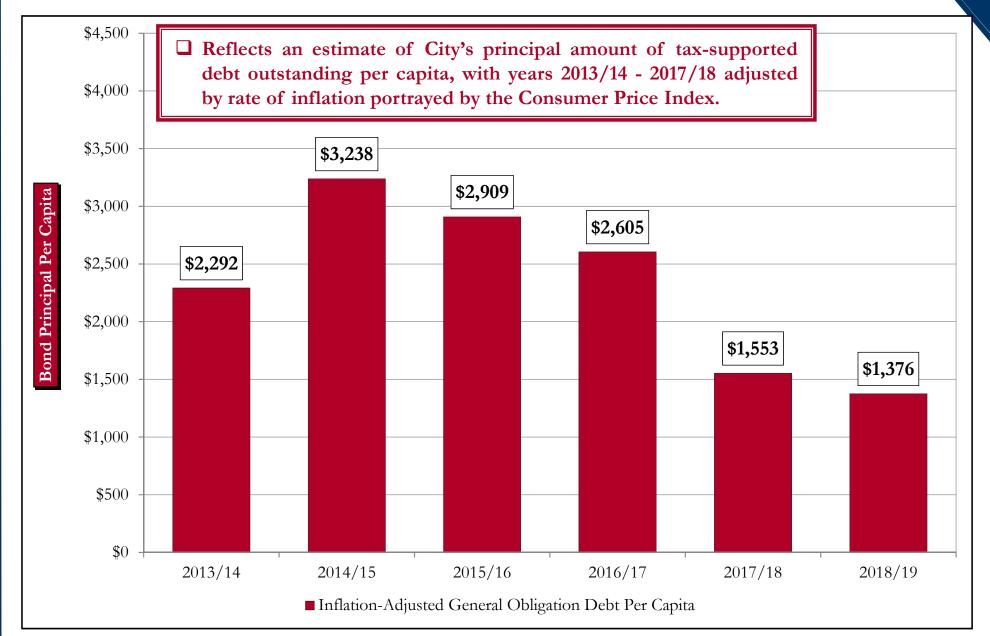


Total Bond Principal Outstanding At Fiscal Year End





Inflation-Adjusted Tax-Supported Debt Per Capita





☑ Contact Information and Links to Additional Resources

■ Main Office Contact Information:

Physical and Mailing Address: 16327 Lakeview Drive Jersey Village, Texas 77040

Phone: (713) 466-2100

For additional information regarding this report, please contact:

Ms. Isabel Kato

Director of Finance

Phone: (713) 466-2104

Email: ikato@jersevvillagetx.com

☐ Links to Additional Resources:

https://www.comptroller.texas.gov/transparency/local/debt/cities.php

http://www.brb.state.tx.us/local_debt_search.aspx